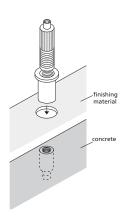
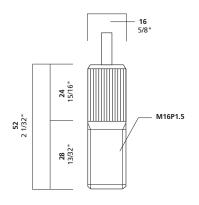
SF23CSET

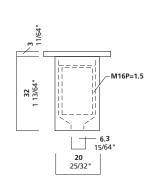




°SF23CSET

SF23 is is a floor tensioner that also works well as a turnbuckle for balustrades. Use it to tension cables to minimize the movement of displays.





o Companion Products, please see their individual information sheets.







oSF23BSET

Product Information

cable size

1/16" 1.5 mm

3/32" 2.5 mm

maximum weight

1/16": 65 lbs. 30 kg 3/32": 155 lbs. 70 kg

function

tensioner: floor

SF23CSET: countersunk: concrete, tile

23P: dust cover for SF23CSET

installation instructions

Drill 3/4 inch hole in concrete 1 3/8 inch deep. Drill hole for 1/4-20 concrete anchor at bottom of first hole. Insert anchor into hole, using epoxy if necessary. Bolt the C socket to the anchor with 1/4-20 bolt/screw. Adjust cable in ceiling connector so cable is 1/2 inch below the floor level. Thread tensioner into socket two turns. Insert cable into tensioner. Turn tensioner down by HAND to tension.

Arakawa Hanging Systems

2505 SE 11th Avenue, Suite 122 Portland, Oregon 97202

phone: 503.236.0440 fax: 503.236.0427 toll free: 888.272.5292

www.arakawagrip.com

